

# Flow rate influence on the nanoparticle distribution in microfluidic devices under dielectrophoresis

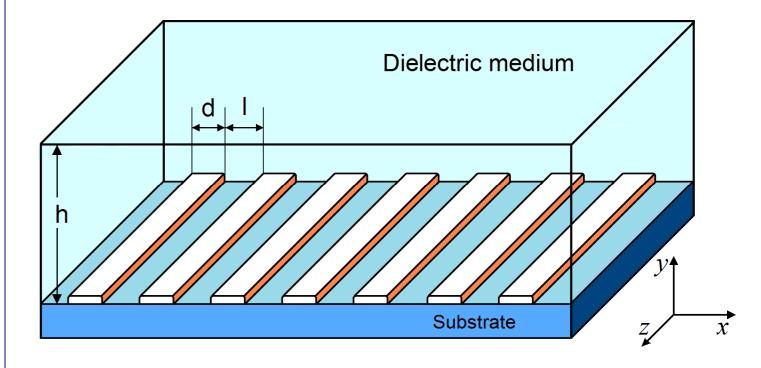
A. NECULAE, R. GIUGIULAN, M. BUNOIU and M. LUNGU

Faculty of Physics, West University of Timisoara, ROMANIA

## 

tion of submicronic particles.

Dielectrophoresis (DEP) in microchannels with interdigitated electrodes is one of the most promising tools used in the control of the nanoparticles manipulation in fluid media. Dielectrophoresis is a phenomenon that induces spatial movement of polarizable particle placed in a nonuniform electric field, depending on the electric properties of the particles and the surrounding medium. This paper presents a set of numerical results concerning the influence of flow rate on concentration distribution profile of nanoparticles suspended in a dense and viscous fluid in a microfluidic channel under DEP. The numerical study is performed in the frame of a two-dimensional mathematical model, the governing equations being solved, together with the appropriate boundary conditions, using a code based on the finite element method. This type of analysis leads to the optimization of the control parameters and is crucial in the designing process of an experimental microfluidic device with application in the separa-



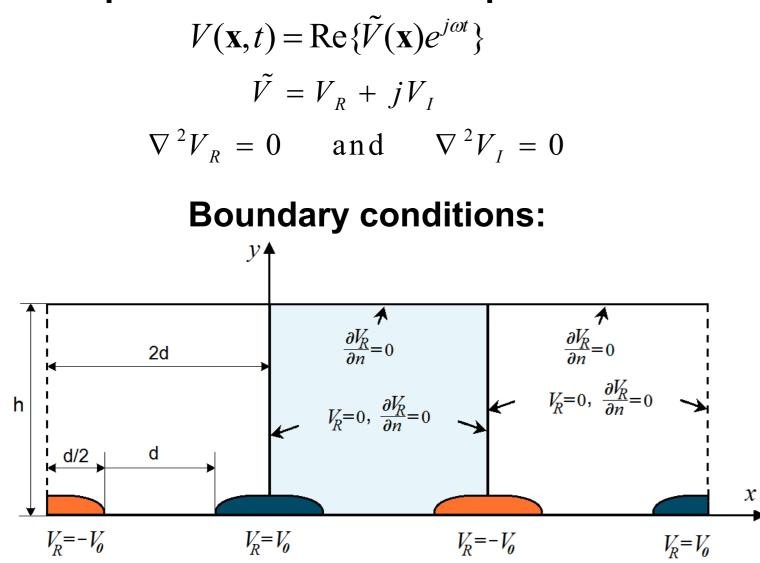
Schematic of the dielectrophoretic patterning chamber with interdigitated bar electrodes at bottom surface used for DEP separation.

### Mathematical model

**Computation of the electric potential:** 

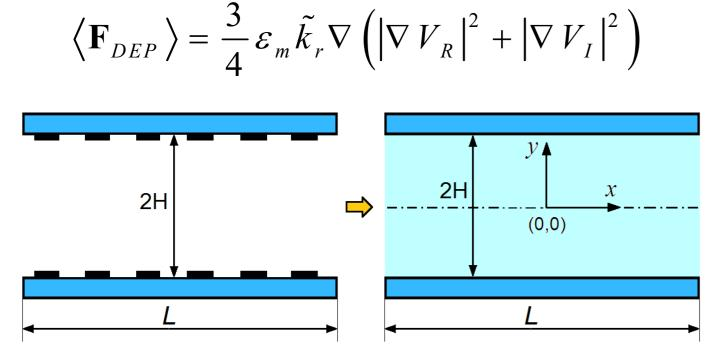
## Numerical results

2.524 4.108

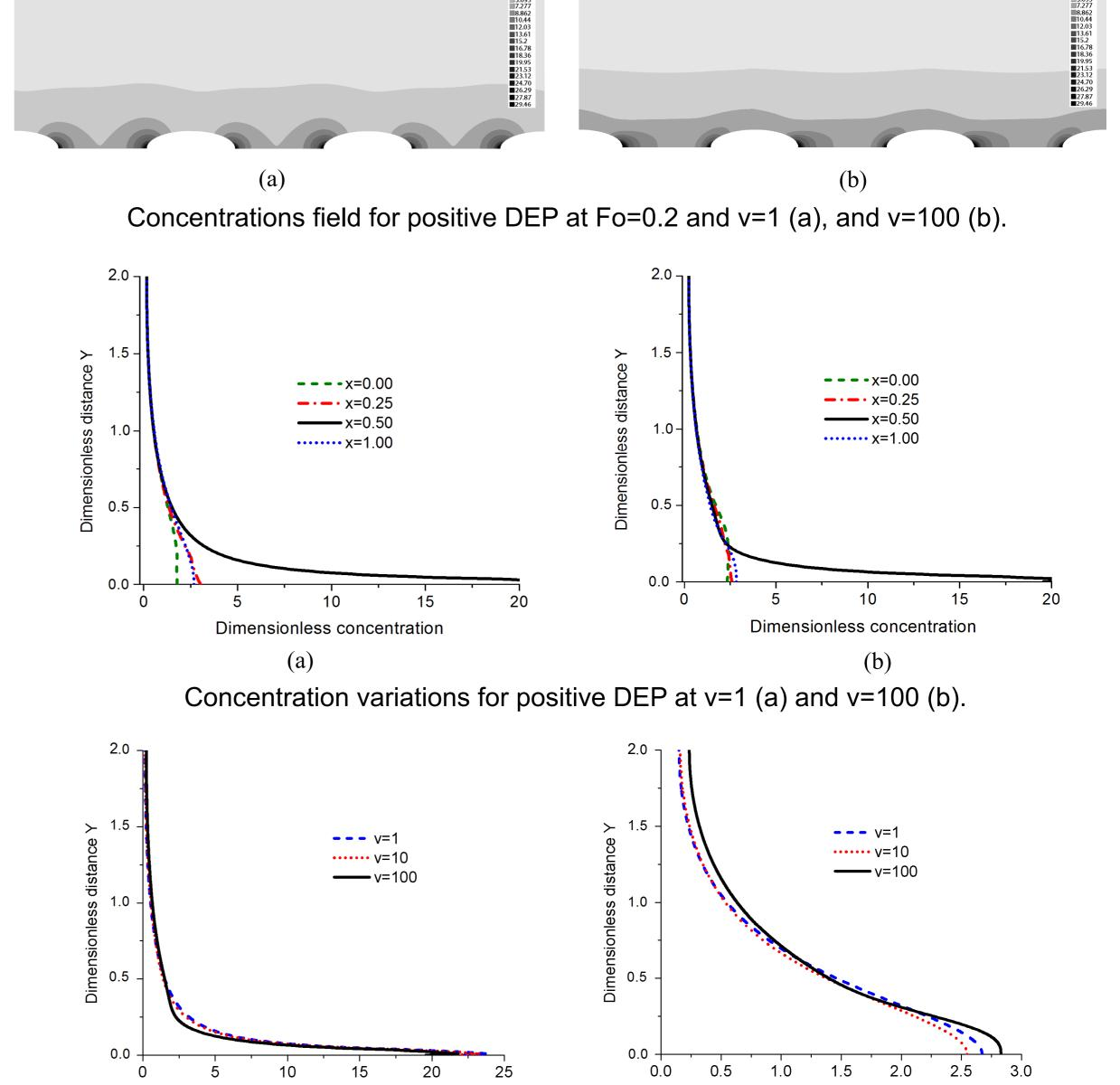


A schematic representation of computational domain with geometrical proportions and boundary conditions for the real part  $V_R$  of the electric potential. The solid lines indicate the basic unit cell.

#### **Dielectrophoretic force:**



Simplified computational domain used for the concentration field calculation.



#### **Computation of the particle concentration field:**

$$\mathbf{v}' = \mathbf{u}' + Q_s \mathbf{F}'$$
 where  $\nabla \mathbf{u}' = 0$   $Q_s = 2a^2 F_0 d/9\eta L$ 

$$\frac{\partial C'}{\partial t'} + \nabla \cdot \mathbf{j}' = 0$$

where  $\mathbf{j}' = C'\mathbf{v}' - D\nabla C'$ 

## References

- [1] Crews N., Darabi J., Voglewede P., Guo F. & Bayoumi A., 2007. An analysis of interdigitated electrode geometry for dielectrophoretic particle transport in micro-fluidics. Sensors and Actuators B 125, pp. 672–679.
- [2] Green, N.G., Ramos, A. & Morgan H., 2002. Numerical solution of the dielectrophoretic and travelling wave forces for interdigitated electrode arrays using the finite element method. J. of Electrostatics 56, 235-254.
- [3] Lungu, M., Neculae, A. & Bunoiu, M., 2010. Some considerations on the dielectrophoretic manipulation of nanoparticles in fluid media. J. of Optoelectronics and Advanced Materials 12, pp.2423-2426.
- [4] Pethig R., 2010. Review Article—Dielectrophoresis: Status of the theory, technology, and applications. Biomicrofluidics 4: 022811-1 02281-34.
- [5] Zhang, C, Khoshmanesh, K., Mitchell A. & Kalantar-Zadeh K., 2010. Dielectrophoresis for manipulation of micro/nano particles in microfluidic systems. Anal. Bioanal. Chem.

Dimensionless concentration

Dimensionless concentration

(a)

(b)

Concentration variations for positive DEP at x=0.5 (a) and x=1.0 (b).

# Conclusions

- The paper presents a set of numerical results concerning the description of the nanoparticles behavior in a suspension under the action of DEP force. The main goal is to investigate the role of the flow rate and of the geometrical parameters of the device on the concentration field.
- The numerical results reveal the influence of the main experimental parameters on the dielectrophoretic effect on the suspension's concentration field and provide an important tool in the particle manipulation within microfluidic systems.

## **Acknowledgements**

This work was supported by a grant of the Romanian National

Authority for Scientific Research, CNCS – UEFISCDI,

Project number PN-II-ID-PCE-2011-3-0762.

#### 9-th International Conference On Physics of Advanced Materials, September 20-23, 2012, Iasi, Romania